

Ciphr Payroll Update 2024-2 Release Notes

27 September 2024 | V1.0



Index

New functionality	3
Validation of RTI submission files	
Existing Functionality Changes	
General Enhancements and Fixes	5
Defect fixes	5
System stability improvements	5
User experience improvements	5
Updates for libraries. Improved security & defect fixes from 3rd party library providers	6
Support	6

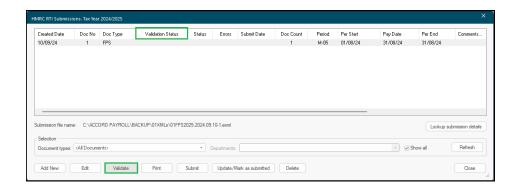
For use by Ciphr staff and Ciphr customers only

New functionality

Validation of RTI submission files

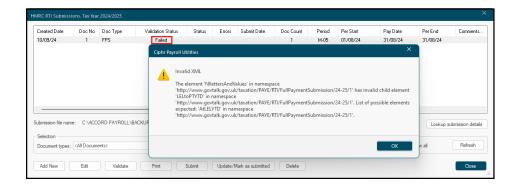
From the 2024/2025 tax year onwards, Ciphr Payroll users will be able to validate RTI submission files against HMRC schema rules before submission to HMRC, ensuring higher quality results for the files submitted.

On the RTI Submissions dialog, users will see a new 'Validate' button positioned between the 'Edit' and 'Print' buttons.



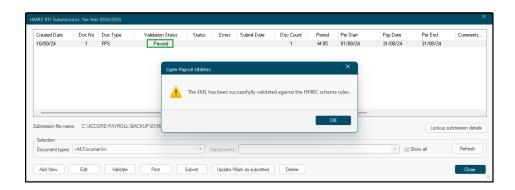
To validate a file, select a row from the list and press the 'Validate' button. The selected RTI submission will be checked against the HMRC schema rules.

If the file contains errors, an error message will be displayed in a pop-up box.



For use by Ciphr staff and Ciphr customers only

Successful validation will also be confirmed in a pop-up box.

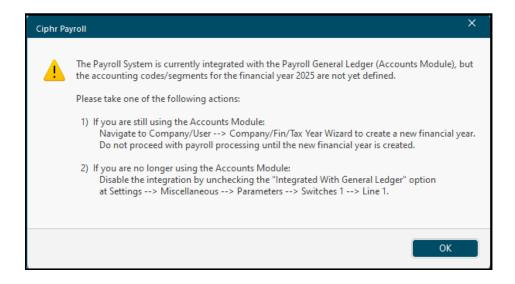


Validation of the RTI files can be repeated multiple times if needed, and is optional, therefore does not prevent users from submitting the files.

Existing Functionality Changes

General Ledger: Update financial year message improvements

If you use the General Ledger module, the warning message that displays when closing your last payroll ending in the current calendar year has been simplified, and will now display as follows:



For use by Ciphr staff and Ciphr customers only

General Enhancements and Fixes

The list below covers fixes and other general enhancements included in this release.

Ticket	Area
	Defect fixes
DEV-28174	Customer specific calculation program switch value is now included to be copied as part of the Year End Process
DEV-28176	The Copy Tables/Copy Parameters functionality has been reviewed, and additional parameters have been added
DEV-28183	The 'Copy Parameters' functionality in the Company Wizard has been reviewed, and additional parameters have been added
DEV-28411	Net-to-Gross Calculation Conflict with BIK: In rare cases the Car BIK addition element was cancelled when the Net-to-Gross element was added. The logic has been reviewed and improved
	System stability improvements
DEV-29988	Fix has applied to resolve the payroll system error occurred on the SPP plan, where a different date format was being used
DEV-30181	Improved Backup files restore functionality
	User experience improvements
DEV-23326	Move/Copy function now confirms correct number of records processed
DEV-25831	Wage Type Table Save button is now disabled when in read only mode
	Cancel Validation : New button added to the following areas to cancel the process:
DEV-27956	Data Validation (Year End Utilities)
DEV-28390 DEV-28386	Data Validation (CIS) Data Validation (RTI)
DEV-28360 DEV-27063	Backup Company
DEV-27064	Restore Company
DEV-28660	Payment Schedules header now displays correctly
DEV-29327	Background default image now displays correctly
DEV-29526	General Ledger Enter/Adjust Co-segments now displays correctly in line with screen resolution

For use by Ciphr staff and Ciphr customers only

Ticket	Area
	Updates for libraries. Improved security & defect fixes from 3rd party library providers
DEV-27059	Ciphr Payroll Stingray Studio has been updated to version 2023.2.
DEV-27061 DEV-29388	Ciphr Payroll has been updated to use BCG Control bar Pro 35.0
DEV-30070	Ciphr Payroll has been upgraded to use .NET Core 8. An appropriate error message will be displayed if AccUtils fails to load and .NET Core 8 is not installed. Ciphr Payroll The application requires the .NET 8.0 Runtimes to be installed. If this is not installed, certain parts of the application may not work correctly. Please report this error to your system administrator.
DEV-25322	Exception handling has been improved to display appropriate error messages, assisting users in troubleshooting.

Support

Where there is a ticket number against an item, you can reference this with <u>Customer Care</u> if it is an area you have been affected by.